Presentation of the PreK-8 **Rumson Borough School District** 2023-2024 Budget



Dr. John E. Bormann Superintendent of Schools

Mrs. Denise McCarthy School Business Administrator



### The 2023-2024 Budget supports the "thorough and efficient" education of 979 students in PreK – 8th grade

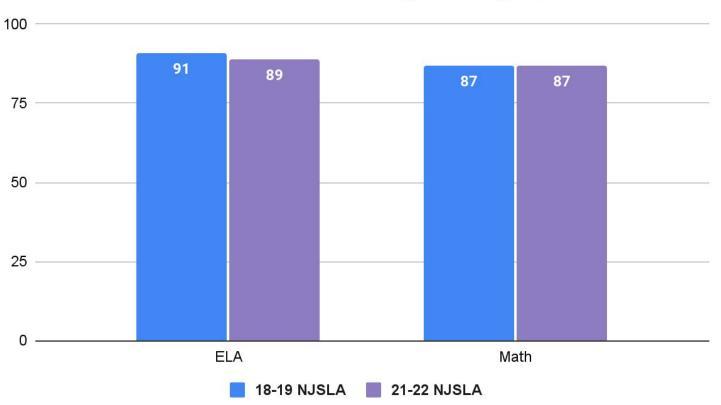
The 2023-2024 Budget supports the realization of student potential by...

- Continuing and expanding academic and social-emotional instructional and assessment programs to support teaching and learning
- Maintaining faculty and staff to support program needs, student needs, and class sizes
- Revising curriculum, based on review of student needs, best practice research, and state initiatives
- Updating facilities to support safety, security, and program expansion
- Implementing professional development to maximize the impact of all of the above



## The 2023-2024 Budget will continue to grow the potential of our students in ELA & Math....

RUMSO



Percent of Students Grade 3-8 Meeting/Exceeding Expectations

# The 2023-2024 Budget maximizes each dollar through shared services with...

- Rumson Department of Public Works
- Rumson Police Department
- Borough of Rumson
- Monmouth-Ocean Educational Services Commission
- Educational Services Commission of NJ, A.C.E.S., E-Rate
- Other Local Districts Cooperative purchasing, Shared Professional Development, Transportation, Child Study Team Services, & Gifted and Talented Programs
- Monmouth County joint advertising
- NJSIG/MOCSSIF Insurance
- Energy Savings Improvement Program (ESIP)
- RFH High School and Fair Haven

#### The 2023-2024 Budget maximizes each dollar through collaborative efforts with the...

- Parent Teacher Organization
- Rumson Education Foundation

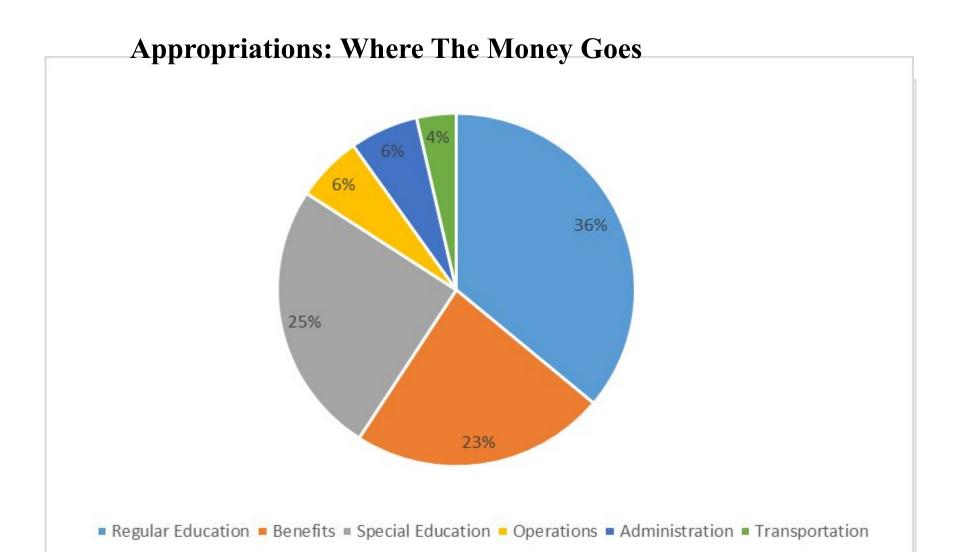
#### and effective use of....

- NJ Non-Competitive Grants
- Other reimbursement opportunities (FEMA)

#### including...

- Professional development
- Extra-curricular activities
- Assemblies/Field Trips
- Curricular enhancements
- Technology
- Furniture
- Facility maintenance and improvements

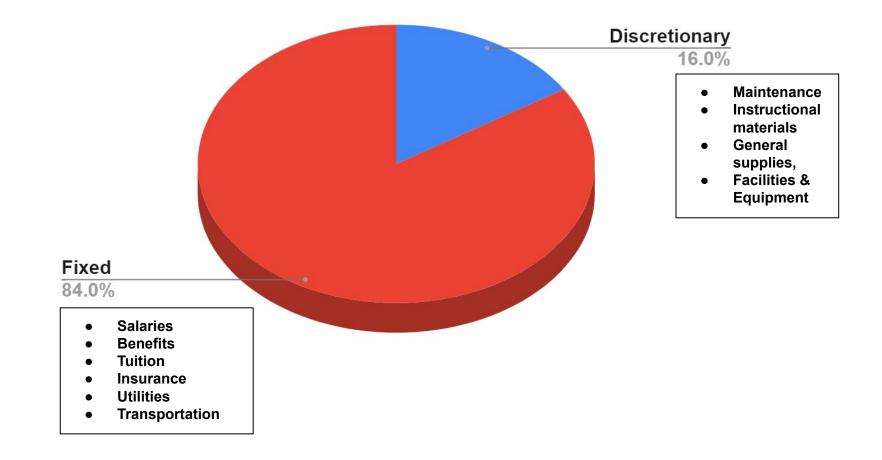
**RUMSC** 







#### Discretionary vs. Fixed Expenses





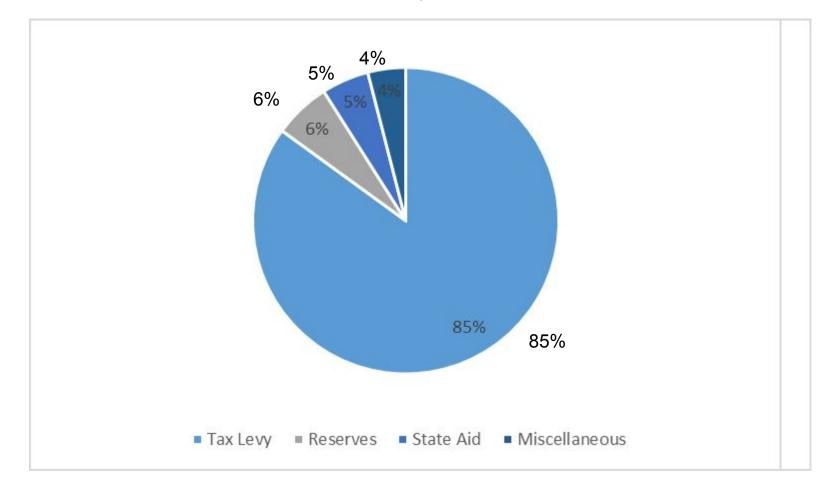
RUMSO

#### Per Pupil Costs:

	2022-2023 Revised	2023-2024 Proposed	Change
Total Budgetary	\$21,451	\$21,857	\$ 406
Instruction/Support	\$16,300	\$17,119	\$ 819
Operations	\$ 2,920	\$ 2,533	\$ (387)
Administration	\$ 2,002	\$ 1,956	\$ (460)
Extracurricular	\$ 213	\$ 231	\$ 18
Equipment	\$ 267	\$ 6	\$ (261)

**RUMSO** 

#### **Revenues :Where the Money Comes From**







#### **OUR HISTORY of STATE AID**

State Aid	2021-2022	2022-2023	2023-2024
Totals	\$834,276	\$953,430	\$1,042,247



- •Fund Balance-From being fiscally prudent in the 21-22 financial year.
- •Capital Reserve Appropriation- Continued classroom renovations, parking lot paving and expansion
- •Maintenance Reserve Appropriationnon-instructional space improvements, exterior door security, and air filtration maintenance

#### ΤΑΧ ΙΜΡΑCΤ

- 2021-2022- 2.00% Increase
- 2022-2023- 2.00% Increase
- 2023-2024- 3.470% Increase
  - (2.00% +1.47% health benefit waiver)

RUMS





#### History of School Tax Levy

Fiscal Year	2021-2022	2022-2023	2023-2024
Total School Tax Levy (includes debt service)	\$18,800,648	\$19,280,103	\$19,321,541
<b>\$ Increase</b> Over PY	\$697,524	\$479,455	\$41,438
% Increase Over PY (Gen'l Fund Tax Levy only)	2.00%	2.00%	3.47%
Tax Rate Per \$100 (includes debt service)	\$0.4778	\$ 0.4775	\$ 0.4245



#### Comparison General Tax Rate 2022 Per \$100,000 of Assessed Value

DISTRICT	SCHOOL TAX RATE	SCHOOL TAXES
FAIR HAVEN K-8	.7800	\$ 7,713
LITTLE SILVER K-8	.7470	\$ 5,667
RED BANK K-8	.7210	\$ 3,388
SHREWSBURY K-8	.6630	\$ 4,256
RUMSON K-8	.4245	\$ 7,261

#### Tax Impact On Average Rumson Home

RUMS

Average Home Value: \$1,710,501

Current 2022-23 School Tax: \$8,169

Proposed 2023-2024 School Tax: \$ 7,261

(Estimate based on 2022 Preliminary Budget and Table of Aggregates from Municipality)



# Thank you for helping to ignite the potential of the Rumson Bulldogs!

